NATIONAL CREDIT UNION SHARE INSURANCE FUND



PRELIMINARY & UNAUDITED FINANCIAL HIGHLIGHTS August 31, 2022

<-+5.1Q

EUGENE H. SCHIED CHIEF FINANCIAL OFFICER

NATIONAL CREDIT UNION ADMINISTRATION SHARE INSURANCE FUND MANAGEMENT OVERVIEW August 31, 2022

Balance Sheets

Receivables from Asset Management Estates, Net is \$79.0 million; it is comprised of natural person credit unions and corporate credit unions.

Insurance and Guarantee Program Liabilities related to Reserves are \$168.6 million; \$6.8 million is for specific reserves for natural person credit unions, and \$161.8 million is for general reserves.

Statements of Net Cost

For the month ended August 31, 2022, the fund had net income of \$7.9 million. The fund recognized gross revenues of \$24.8 million and total operating expenses of \$16.9 million. The fund did not recognize any insurance loss expense during the month of August 2022.

NATIONAL CREDIT UNION ADMINISTRATION SHARE INSURANCE FUND BALANCE SHEETS

(Dollars in thousands)

	August 2022	August 2021
ASSETS		
INTRAGOVERNMENTAL		
Fund Balance with Treasury	\$ 26,189	\$ 35,237
Investments, Net - U.S. Treasury Securities	19,921,668	19,472,831
Accrued Interest Receivable - Investments	78,393	65,779
Accounts Receivable - Due from the NCUA Operating Fund	2,222	2,368
Advances and Prepayments	13,613	
Total Intragovernmental Assets	20,042,085	19,576,215
WITH THE PUBLIC		
General Property, Plant, and Equipment, Net	-	15
Advances and Prepayments	676	5,423
Receivables from Asset Management Estates (AMEs), Net*	78,964	307,193
Total with the Public Assets	79,640	312,631
TOTAL ASSETS	\$ 20,121,725	\$ 19,888,846
LIABILITIES		
INTRAGOVERNMENTAL		
Accounts Payable - Due to the NCUA Operating Fund	\$ 19	\$ 99
Total Intragovernmental Liabilities	19	99
WITH THE PUBLIC		
Accounts Payable	2,561	6,286
Insurance and Guarantee Program Liabilities*	168,625	161,068
Other Liabilities	745	6,148
Total with the Public Liabilities	171,931	173,502
TOTAL LIABILITIES	171,950	173,601
Commitments and Contingencies		
NET POSITION		
Cumulative Results of Operations	3,577,969	5,031,317
Contributed Capital	16,371,806	14,683,928
Total Net Position	19,949,775	19,715,245
TOTAL LIABILITIES AND NET POSITION	\$ 20,121,725	\$ 19,888,846

^{*} Receivable from AMEs, Net and Insurance and Guarantee Program Liabilities lines are generally updated quarterly.

NATIONAL CREDIT UNION ADMINISTRATION SHARE INSURANCE FUND STATEMENTS OF NET COST

(Dollars in thousands)

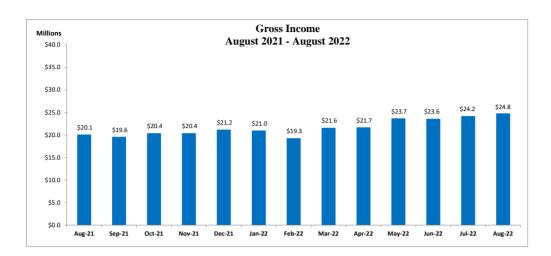
	Aug	gust 2022	Aug	gust 2022 YTD	August 2021 YTD	
GROSS COSTS						
Operating Expenses*	\$	16,920	\$	134,779	\$	128,301
Provision for Insurance Losses						
Reserve Expense (Reduction)		-		7,506		(2,869)
AME Receivable Bad Debt Expense		-		(51,864)		(88,467)
Total Provision for Insurance Losses		-		(44,358)		(91,336)
Other Losses		-		150		32
Total Gross Costs		16,920		90,571		36,997
LESS EXCHANGE REVENUES						
Guarantee Fee Revenue - NGNs		-		-		(625)
Other Revenue		-		(429)		(3,043)
Total Exchange Revenues		-		(429)		(3,668)
TOTAL NET COST/(INCOME) OF OPERATIONS	\$	16,920	\$	90,142	\$	33,329
LESS NON-EXCHANGE REVENUES						
Interest Revenue - Investments		(24,833)		(179,434)		(155,506)
Total Non-Exchange Revenues		(24,833)		(179,434)		(155,506)
TOTAL NET COST/(INCOME) INCLUDING NON-EXCHANGE REVENUES	\$	(7,913)	\$	(89,292)	\$	(122,177)

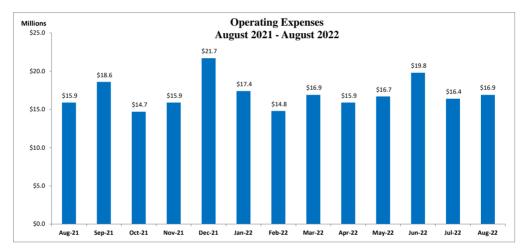
^{*}National Credit Union Share Insurance Fund operating expenses are the total NCUA operating expenses reduced by the Operating Fund allocation as determined by the overhead transfer rate.

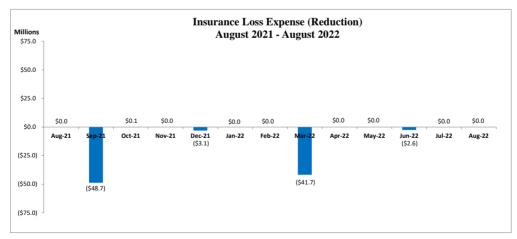
NATIONAL CREDIT UNION ADMINISTRATION SHARE INSURANCE FUND STATEMENTS OF CHANGES IN NET POSITION (Dollars in thousands)

	Au	ugust 2022	Au	igust 2021
CUMULATIVE RESULTS OF OPERATIONS				
Beginning Balances	\$	4,780,200	\$	5,132,167
Non-Exchange Revenue				
Interest Revenue - Investments		179,434		155,506
Net Unrealized Gain/(Loss) - Investments		(1,291,523)		(223,027)
Net Income /(Cost) of Operations		(90,142)		(33,329)
Change in Cumulative Results of Operations		(1,202,231)		(100,850)
CUMULATIVE RESULTS OF OPERATIONS		3,577,969		5,031,317
CONTRIBUTED CAPITAL				
Beginning Balances		15,783,657		13,810,674
Change in Contributed Capital		588,149		873,254
CONTRIBUTED CAPITAL		16,371,806		14,683,928
NET POSITION	\$	19,949,775	\$	19,715,245
NET POSITION BREAKDOWN				
Credit Union Contributed Capital		16,371,806		14,683,928
Retained Earnings		4,894,911		4,743,266
Total Net Position Without Unrealized Gain/ (Loss)		21,266,717		19,427,194
Unrealized Gain/ (Loss) - Investments		(1,316,942)		288,051
NET POSITION	\$	19,949,775	\$	19,715,245

NATIONAL CREDIT UNION ADMINISTRATION SHARE INSURANCE FUND STATISTICAL INFORMATION August 31, 2022







INVESTMENT PORTFOLIO SUMMARY August 31, 2022

				ALUE (In Dollars)		Unrealized	% Market to Book	Weighted Averag
11. T	¢	Book Value	νO Φ	Market Value) ¢	Gain or (Loss)	Value	Yield
aily Treasury Account S. Treasury Notes	\$	349,366,00 20,889,244,06		349,366,000 19,572,301,934		(1,316,942,132)	100.00% 93.70%	2.36% 1.39%
otal	\$	21,238,610,06		19,921,667,934		(1,316,942,132)	93.80%	1.41%
. INVESTMENT PORTI	FOLIO SUMN	MARY						
		Last Month	-0/	Current Month	.,	CY To Date		
nvestment Yield nvestment Income	\$	1.36 24,261,14		1.419 24,832,703		1.30% 179,434,383		
eighted Avg. Maturity in l		1,2		1,34		177,434,303		
I. MONTHLY ACTIVIT	Ϋ́							
Purchased		Type		Amour		Maturity	Yield	
8/15/2022		T-Note	\$	200,000,000		11/15/2029	2.74%	
8/15/2022		T-Note	\$	550,000,000	,	2/15/2030	2.77%	
TOTAL 7. MATURITY SCHEDU TOTAL	JLE (par value	e in millions) 20,69	\$	750,000,000)			
. MATURITY SCHEDU				750,000,000				
. MATURITY SCHEDU					2,80	00 2,800	2,800	
7. MATURITY SCHEDU TOTAL			9			00 2,800	2,800	
7. MATURITY SCHEDU TOTAL			9			00 2,800		
TOTAL			9			00 2,800		
. MATURITY SCHEDU TOTAL			9			00 2,800		
TOTAL (Willions)	\$	20,69	9			00 2,800		
TOTAL (suggested to the control of			9			00 2,800		
TOTAL (suggested to the control of	\$	20,69	9			00 2,800		1,100
TOTAL (suggested to the control of	\$	20,69	9			00 2,800		1,100
TOTAL (Willions)	\$	20,69	9			00 2,800		1,100
TOTAL (Viiiions)	\$	20,69	9			00 2,800		1,100
TOTAL TOTAL Investment Balance (Millions)	\$	20,69	9			00 2,800		1,100
. MATURITY SCHEDUTOTAL TOTAL	1,350	1,450	9	2,800				1,100 7yr-8yr