NATIONAL CREDIT UNION SHARE INSURANCE FUND



PRELIMINARY & UNAUDITED FINANCIAL HIGHLIGHTS
February 28, 2021

<-+5.1Q

EUGENE H. SCHIED CHIEF FINANCIAL OFFICER

NATIONAL CREDIT UNION ADMINISTRATION SHARE INSURANCE FUND MANAGEMENT OVERVIEW February 28, 2021

Balance Sheets

Receivables from Asset Management Estates Net is \$668.1 million; \$5.2 million is for natural person credit unions, and \$662.9 million is for corporate credit unions.

Insurance and Guarantee Program Liabilities related to Reserves are \$177.3 million; \$18.1 million is for specific reserves for natural person credit unions, and \$159.2 million is for general reserves. There are no Corporate System Resolution Program related Insurance and Guarantee Program Liabilities as of February 28, 2021.

Statements of Net Cost

For the month ended February 28, 2021, the fund had net income of \$2.5 million. The fund recognized gross revenues of \$17.6 million and total operating expenses of \$15.1 million. The fund did not recognize any insurance loss expense during the month of February 2021.

NATIONAL CREDIT UNION ADMINISTRATION SHARE INSURANCE FUND BALANCE SHEETS

(Dollars in thousands)

	February 202	1 February 2020
ASSETS		
INTRAGOVERNMENTAL		
Fund Balance with Treasury	\$ 25,2	77 \$ 9,960
Investments, Net - U.S. Treasury Securities	18,170,0	75 16,862,077
Accrued Interest Receivable - Investments	56,8	
Accounts Receivable - Due from the NCUA Operating Fund	3,2	
Note Receivable - Note due from the NCUA Operating Fund		- 4,805
Total Intragovernmental Assets	18,255,4	70 16,942,219
PUBLIC		
Accounts Receivable - Guarantee Fee on NGNs, Net		75 602
General Property, Plant, and Equipment, Net		44 103
Advances and Prepayments	1,9	26 950
Receivables from Asset Management Estates (AMEs), Net*	668,0	78 128,415
Total Public Assets	670,1	23 130,070
TOTAL ASSETS	\$ 18,925,5	93 \$ 17,072,289
LIABILITIES		
INTRAGOVERNMENTAL		
Accounts Payable - Due to the NCUA Operating Fund	\$ 1	00 \$ 121
Total Intragovernmental Liabilities	1	00 121
PUBLIC		
Accounts Payable	4,3	75 422
Insurance and Guarantee Program Liabilities*	177,2	
Other Liabilities		78 396
Total Public Liabilities	182,4	44 117,794
TOTAL LIABILITIES	182,5	44 117,915
Commitments and Contingencies		
NET POSITION		
Contributed Capital	13,811,9	98 11,968,316
Cumulative Result of Operations	4,931,0	
Total Net Position	18,743,0	16,954,374
TOTAL LIABILITIES AND NET POSITION	\$ 18,925,5	93 \$ 17,072,289

^{*} Receivable from AMEs, Net and Insurance and Guarantee Program Liabilities lines are generally updated quarterly.

NATIONAL CREDIT UNION ADMINISTRATION SHARE INSURANCE FUND STATEMENTS OF NET COST (Dellow in thousands)

(Do	llars	in	thousands)	

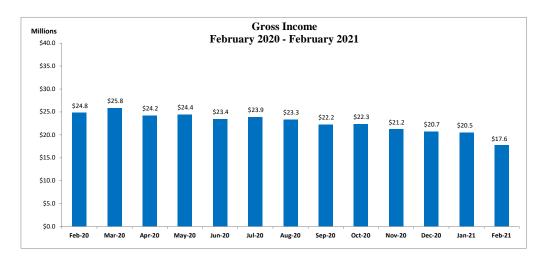
	Febru	February 2021 2021 YTD			· · · · · · · · · · · · · · · · · · ·	•		
GROSS COSTS Operating Expenses*	\$	15,135	\$	29,625	\$	32,000		
Provision for Insurance Losses Reserve Expense (Reduction)		-		(9)		(2)		
AME Receivable Bad Debt Expense Total Provision for Insurance Losses Other Losses		<u>-</u>		(9)		(2)		
Total Gross Costs		15,135		29,616		31,998		
LESS EXCHANGE REVENUES Interest Revenue on Note Receivable from the NCUA								
Operating Fund Guarantee Fee Revenue - NGNs		- (114)		- (247)		(15) (1,629)		
Other Revenue Total Exchange Revenues		(123)		(677) (924)		(170) (1,814)		
TOTAL NET COST/(INCOME) OF OPERATIONS	\$	15,012	\$	28,692	\$	30,184		
LESS NON-EXCHANGE REVENUES Interest Revenue - Investments Total Non-Exchange Revenues		(17,560) (17,560)		(37,198) (37,198)		(49,400) (49,400)		
TOTAL NET COST/(INCOME) INCLUDING NON-EXCHANGE REVENUES	\$	(2,548)	\$	(8,506)	\$	(19,216)		

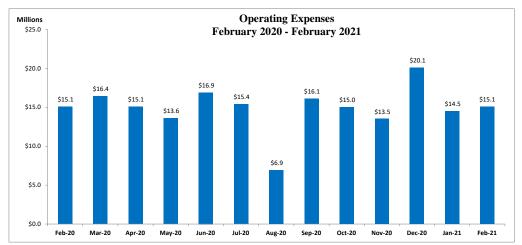
^{*}Share Insurance Fund operating expenses are an allocation of total NCUA operating expenses, as determined by the overhead transfer rate set by the Board of 62.3% and 61.3% for 2021 and 2020, respectively.

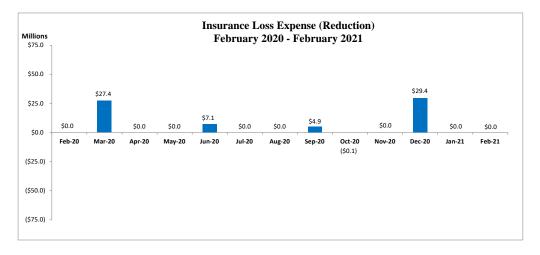
NATIONAL CREDIT UNION ADMINISTRATION SHARE INSURANCE FUND STATEMENTS OF CHANGES IN NET POSITION (Dollars in thousands)

	Feb	ruary 2021	Feb	ruary 2020
CUMULATIVE RESULTS OF OPERATIONS				
Beginning Balances	\$	5,132,167	\$	4,632,574
BUDGETARY FINANCING SOURCES				
Non-Exchange Revenue				
Interest Revenue - Investments		37,198		49,400
Distribution to Credit Unions				
Total Budgetary Financing Sources		37,198		49,400
OTHER FINANCING SOURCES				
Non-Exchange Revenue				
Net Unrealized Gain/(Loss) - Investments		(209,622)		334,268
Total Other Financing Sources		(209,622)		334,268
Total Financing Sources		(172,424)		383,668
Net Income /(Cost) of Operations		(28,692)		(30,184)
Net Change		(201,116)		353,484
CUMULATIVE RESULTS OF OPERATIONS		4,931,051		4,986,058
CONTRIBUTED CAPITAL				
Beginning Balances		13,810,674		11,967,387
Change in Contributed Capital		1,324		929
CONTRIBUTED CAPITAL		13,811,998		11,968,316
NET POSITION	\$	18,743,049	\$	16,954,374
NET POSITION BREAKDOWN				
Credit Union Contributed Capital		13,811,998		11,968,316
Retained Earnings		4,629,595		4,607,440
Total Net Position Without Unrealized Gain/ (Loss)		18,441,593		16,575,756
Unrealized Gain/ (Loss) - Investments		301,456		378,618
NET POSITION	\$	18,743,049	\$	16,954,374

NATIONAL CREDIT UNION ADMINISTRATION SHARE INSURANCE FUND STATISTICAL INFORMATION February 28, 2021







INVESTMENT PORTFOLIO SUMMARY February 28, 2021

		Book Value		Market Value		Unrealized Gain or (Loss)	•	ket to Book Value	Weighted A	d
ily Treasury Account	\$	1,181,819,000	\$	1,181,819,000	\$		-		00.00%	0.049	
S. Treasury Notes		16,686,799,556		16,988,255,501		301,455,			01.81%	1.36	
tal	\$	17,868,618,556	\$	18,170,074,501	\$	301,455,	,945	10	1.69%	1.289	%
INVESTMENT PORTFOLIO				G (M)		CIVIE D					
vestment Yield		Last Month 1.29%		Current Month		CY To Date	.28%				
vestment Income	\$	19,637,876	\$	17,559,790	\$						
eighted Avg. Maturity in Days	Ψ	1,184	Ψ	1,243	Ψ	37,177,	,000				
		1,101		1,213							
MONTHLY ACTIVITY		Tomo		A		Moto		,	V: ald		
Purchased 2/16/2021		Type T-Note	\$	Amount 600,000,000		2/15/			Yield).90%		
TOTAL			\$	600,000,000							
TOTAL MATURITY SCHEDULE () TOTAL	par value i \$	in millions) 17,332	\$	600,000,000							
MATURITY SCHEDULE ()				,400 2,350		2,350	2,-	350	2,350	2,350	<u> </u>