NATIONAL CREDIT UNION SHARE INSURANCE FUND



PRELIMINARY & UNAUDITED FINANCIAL HIGHLIGHTS
March 31, 2020

2.45Le

EUGENE H. SCHIED ACTING CHIEF FINANCIAL OFFICER

NATIONAL CREDIT UNION ADMINISTRATION SHARE INSURANCE FUND MANAGEMENT OVERVIEW March 31, 2020

Balance Sheets

Receivables from Asset Management Estates Net is \$162.9 million; \$0.6 million is for natural person credit unions, and \$162.3 million is for corporate credit unions.

Insurance and Guarantee Program Liabilities related to Reserves are \$177.7 million; \$6.2 million is for specific reserves for natural person credit unions, and \$171.5 million is for general reserves. There are no Corporate System Resolution Program related Insurance and Guarantee Program Liabilities as of March 31, 2020.

Statements of Net Cost

For the month ended March 31, 2020, the fund had a net loss of \$18.0 million. The fund recognized gross revenues of \$25.8 million and total operating expenses of \$16.4 million. The fund recognized an insurance loss expense of \$27.4 million during the month of March 2020.

NATIONAL CREDIT UNION ADMINISTRATION SHARE INSURANCE FUND BALANCE SHEETS

(Dollars in thousands)

	March 2020	March 2019
ASSETS		
INTRAGOVERNMENTAL		
Fund Balance with Treasury	\$ 4,951	\$ 4,548
Investments, Net - U.S. Treasury Securities	17,097,776	15,214,879
Accrued Interest Receivable - Investments	82,464	75,744
Accounts Receivable - Due from the NCUA Operating Fund	553	-
Note Receivable - Note due from the NCUA Operating Fund	4,693	6,034
Total Intragovernmental Assets	17,190,437	15,301,205
PUBLIC		
Accounts Receivable - Due from Insured Credit Unions, Net	331,871	182,625
Accounts Receivable - Guarantee Fee on NGNs, Net	617	963
General Property, Plant, and Equipment, Net	98	157
Advances and Prepayments	950	993
Receivables from Asset Management Estates (AMEs), Net*	162,882	725,204
Total Public Assets	496,418	909,942
TOTAL ASSETS	\$ 17,686,855	\$ 16,211,147
LIABILITIES		
INTRAGOVERNMENTAL		
Accounts Payable - Due to the NCUA Operating Fund	\$ 125	\$ 2,023
Total Intragovernmental Liabilities	125	2,023
PUBLIC		
Accounts Payable	49,649	300,098
Insurance and Guarantee Program Liabilities*	177,741	155,180
Other Liabilities	324	332
Total Public Liabilities	227,714	455,610
TOTAL LIABILITIES	227,839	457,633
Commitments and Contingencies		
NET POSITION		
Contributed Capital	12,256,302	11,409,820
Cumulative Result of Operations	5,202,714	4,343,694
Total Net Position	17,459,016	15,753,514
TOTAL LIABILITIES AND NET POSITION	\$ 17,686,855	\$ 16,211,147

^{*} Receivable from AMEs, Net and Insurance and Guarantee Program Liabilities lines are generally updated quarterly.

NATIONAL CREDIT UNION ADMINISTRATION SHARE INSURANCE FUND STATEMENTS OF NET COST (Dollars in thousands)


	<u>Ma</u>	rch 2020		rch 2020 YTD	March 2019 YTD	
GROSS COSTS						
Operating Expenses*	\$	16,415	\$	48,415	\$	45,551
Provision for Insurance Losses						
Reserve Expense (Reduction)		60,878		60,876		39,000
AME Receivable Bad Debt Expense		(33,455)		(33,455)		(20,348)
Total Provision for Insurance Losses		27,423		27,421		18,652
Other Losses		-		-		-
Total Gross Costs		43,838		75,836		64,203
LESS EXCHANGE REVENUES						
Interest Revenue on Note Receivable from the NCUA						
Operating Fund		(7)		(22)		(31)
Guarantee Fee Revenue - NGNs		(804)		(2,433)		(3,683)
Other Revenue		(151)		(321)		(244)
Total Exchange Revenues		(962)		(2,776)		(3,958)
TOTAL NET COST/(INCOME) OF OPERATIONS	\$	42,876	\$	73,060	\$	60,245
LESS NON-EXCHANGE REVENUES		(24.041)		(71.241)		(76.200)
Interest Revenue - Investments		(24,841)		(74,241)		(76,300)
Total Non-Exchange Revenues		(24,841)		(74,241)		(76,300)
TOTAL NET COST/(INCOME) INCLUDING	Φ.	10.025	Ф	(1.101)	Φ.	(16.055)
NON-EXCHANGE REVENUES	\$	18,035	\$	(1,181)	\$	(16,055)

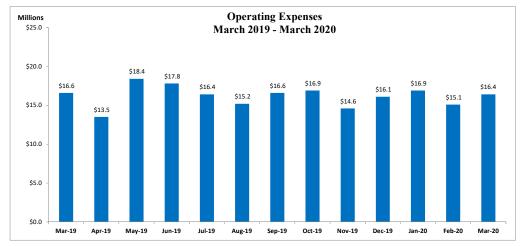
^{*}Share Insurance Fund operating expenses are an allocation of total NCUA operating expenses, as determined by the overhead transfer rate set by the Board of 61.3% and 60.5% for 2020 and 2019, respectively.

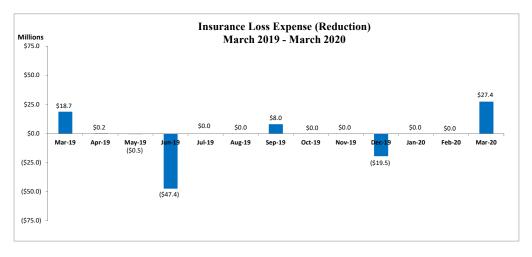
NATIONAL CREDIT UNION ADMINISTRATION SHARE INSURANCE FUND STATEMENTS OF CHANGES IN NET POSITION (Dollars in thousands)

	M	arch 2020	M	arch 2019
CUMULATIVE RESULTS OF OPERATIONS				
Beginning Balances	\$	4,632,574	\$	4,394,392
BUDGETARY FINANCING SOURCES				
Non-Exchange Revenue				
Interest Revenue - Investments		74,241		76,300
Distribution to Credit Unions		-		(160,099)
Total Budgetary Financing Sources		74,241		(83,799)
OTHER FINANCING SOURCES				
Non-Exchange Revenue				
Net Unrealized Gain/(Loss) - Investments		568,959		93,346
Total Other Financing Sources		568,959		93,346
Total Financing Sources		643,200		9,547
Net Income /(Cost) of Operations		(73,060)		(60,245)
Net Change		570,140		(50,698)
CUMULATIVE RESULTS OF OPERATIONS		5,202,714		4,343,694
CONTRIBUTED CAPITAL				
Beginning Balances		11,967,387		11,327,234
Change in Contributed Capital		288,915		82,586
CONTRIBUTED CAPITAL		12,256,302		11,409,820
NET POSITION	\$	17,459,016	\$	15,753,514
NET POSITION BREAKDOWN				
Credit Union Contributed Capital		12,256,302		11,409,820
Retained Earnings		4,589,406		4,434,613
Total Net Position Without Unrealized Gain/ (Loss)		16,845,708		15,844,433
Unrealized Gain/ (Loss) - Investments		613,308		(90,919)
NET POSITION	\$	17,459,016	\$	15,753,514

NATIONAL CREDIT UNION ADMINISTRATION SHARE INSURANCE FUND STATISTICAL INFORMATION March 31, 2020







INVESTMENT PORTFOLIO SUMMARY March 31, 2020

		CE AND MARKE Book Value	N	Market Value	Unrealized Gain or (Loss)	V	ket to Book Value	Weighted Av Yield	
ily Treasury Account	\$	1,202,792,000	\$	1,202,792,000	\$	-		0.00%	0.04%	
S. Treasury Notes		15,281,676,155		15,894,984,375	613,308,			4.01%	1.86%	
otal	\$	16,484,468,155	\$	17,097,776,375	\$ 613,308,	,220	103	3.72%	1.73%	
INVESTMENT PORTF	OLIO SUMM		~							
vestment Yield		Last Month		urrent Month	CY To Date	.82%				
vestment Income	\$	23,910,744		24,841,487						
eighted Avg. Maturity in D		1,045		1,030	/ 4,241,	,402				
agned Avg. Maturity in D	rays	1,043		1,030						
I. MONTHLY ACTIVITY Purchased	Y	Туре		Amount	Matı	unita	,	Yield		
3/2/2020		T-Note	\$	150,000,000	2/15/			.98%		
TOTAL			\$	150,000,000						
. MATURITY SCHEDUI	LE (par value		\$	150,000,000						
	LE (par value \$	in millions) 16,353	\$	150,000,000						
. MATURITY SCHEDUI			1,9		1,850	1,8	350	1,900	1,750	