

NCUSIF and TCCUSF Quarterly Statistics September 30, 2012

Mary Ann Woodson Chief Financial Officer National Credit Union Administration

AGENDA

- I. NCUSIF
- II. TCCUSF

10/17/2012

(Preliminary & Unaudited)

2

NCUSIF Revenue and Expense September 30, 2012

(In Millions)

	Qı	Quarter Ending September - 2012		YTD		YTD		
		Actual		Budgeted		Actual	В	udgeted
Gross Income:								
Investment Income	\$	50.5	\$	53.2	\$	156.7	\$	159.6
Other Income		3.1		1.3		5.0		3.8
Less Expenses:								
Operating Expense		38.7		36.1		105.1		108.3
Insurance Loss Expense		(147.2)		-		(111.0)		-
Net Income (Loss)	\$	162.1	\$	18.4	\$	167.6	\$	55.1

10/17/2012 (Preliminary & Unaudited)

3

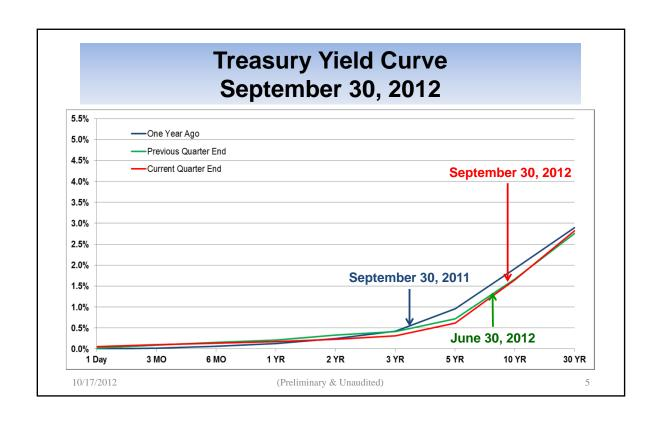
NCUSIF Insurance Loss Expense And Changes to the Reserves September 30, 2012

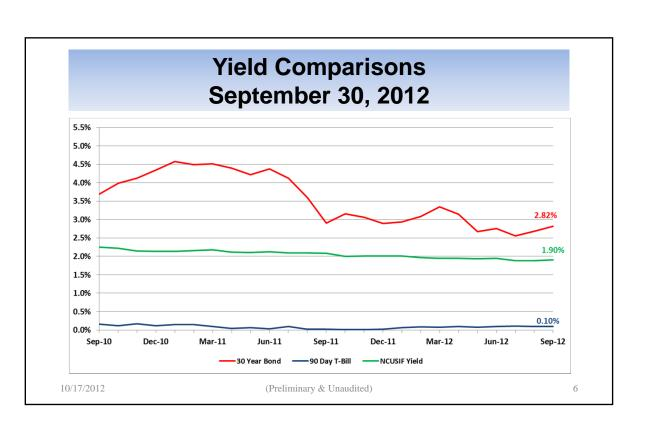
(In Millions)

	Quarter En	YTD		
Beginning Reserve Balance	\$	641.5	\$	606.6
Insurance Loss Expense		(147.2)		(111.0)
Less Charges for Assisted Mergers		(9.4)		(10.7)
Less Transfer to AMAC		-		-
Less Transfer to Allowance		-		-
Ending Reserve Balance	\$	484.9	\$	484.9

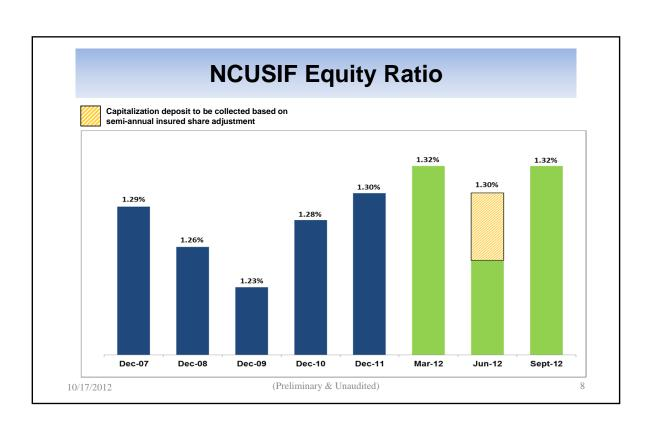
10/17/2012 (Preliminary & Unaudited)

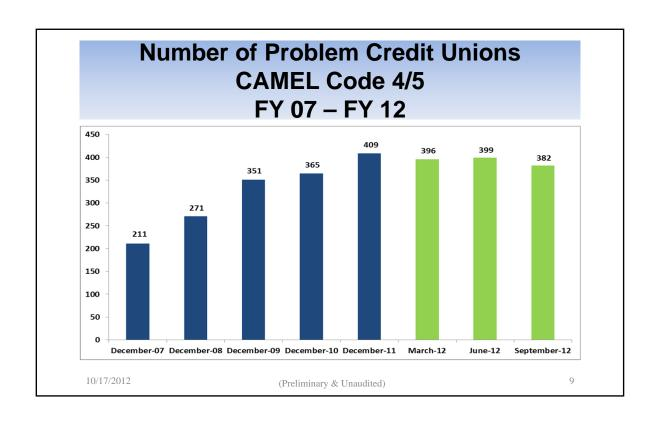
4

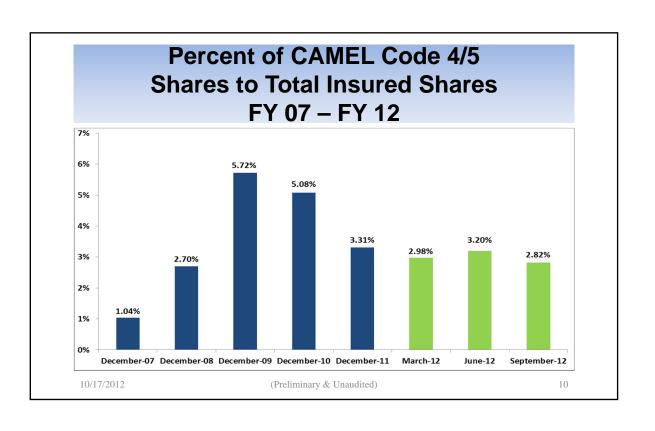


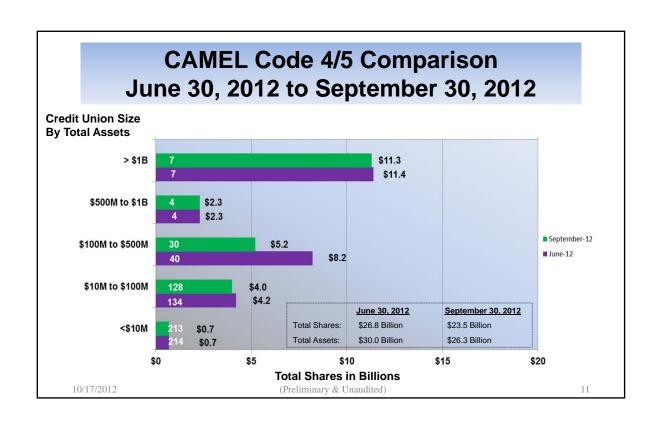


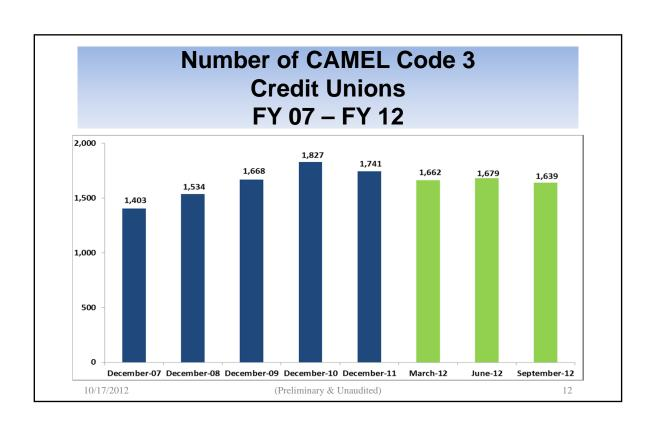


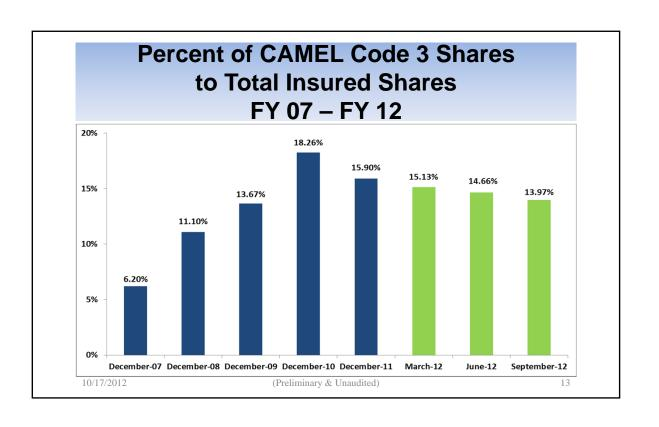


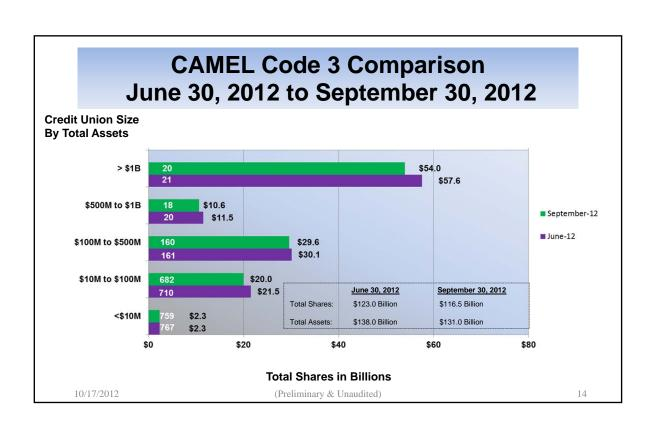


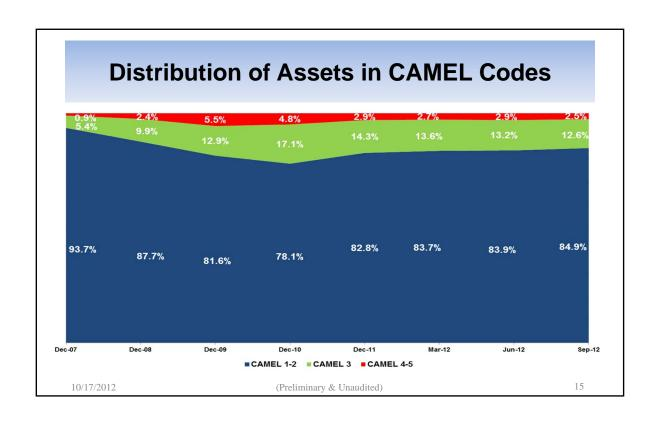


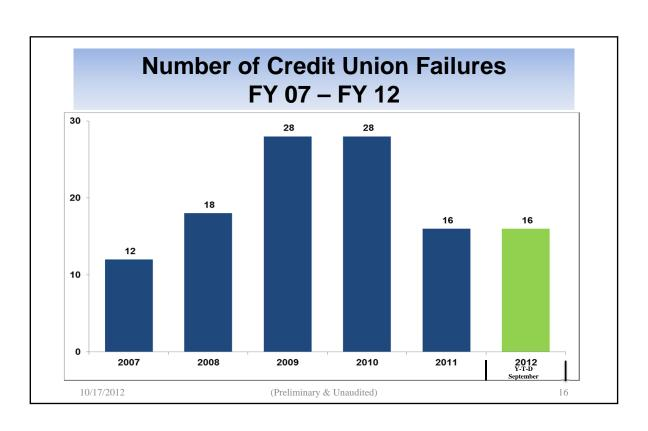












ASSETS INTRAGOVERNMENTAL Fund Balance with Treasury Investments, Net U.S. Treasury Securities Accounts Receivable - Due from NCUSIF Total Intragovernmental Assets PUBLIC Accounts Receivable - Special Premium Assessment from Insured Credit Unions, Net Accounts Receivable - Guarantee Fee on Temporary Corporate Credit Union Liquidity Guarantee Program Accounts Receivable - Guarantee Fee on NCUA Guaranteed Notes Other - Receivable from Asset Management Estates, Net Total Public Assets TOTAL ASSETS \$ LIABILITIES INTRAGOVERNMENTAL Accounts Payable - Due to the NCUA Operating Fund Debt - Borrowings from the U.S. Treasury Other - Interest Payable to the U.S. Treasury Total Intragovernmental Liabilities	(Dollars in Thember 30, 2012 552 483,881 2,271 486,704 776,490 432	\$ 999 323,310 388 324,697
ASSETS INTRAGOVERNMENTAL Fund Balance with Treasury Investments, Net U.S. Treasury Securities Accounts Receivable - Due from NCUSIF Total Intragovernmental Assets PUBLIC Accounts Receivable - Special Premium Assessment from Insured Credit Unions, Net Accounts Receivable - Guarantee Fee on Temporary Corporate Credit Union Liquidity Guarantee Program Accounts Receivable - Guarantee Fee on NCUA Guaranteed Notes Other - Receivable from Asset Management Estates, Net Total Public Assets LIABILITIES INTRAGOVERNMENTAL Accounts Payable - Due to the NCUA Operating Fund Debt - Borrowings from the U.S. Treasury Other - Interest Payable to the U.S. Treasury Total Intragovernmental Liabilities PUBLIC Accounts Payable	552 483,881 2,271 486,704	\$ 999 323,310 388
Fund Balance with Treasury Investments, Net U.S. Treasury Securities Accounts Receivable - Due from NCUSIF Total Intragovernmental Assets PUBLIC Accounts Receivable - Special Premium Assessment from Insured Credit Unions, Net Accounts Receivable - Guarantee Fee on Temporary Corporate Credit Union Liquidity Guarantee Program Accounts Receivable - Guarantee Fee on NCUA Guaranteed Notes Other - Receivable from Asset Management Estates, Net Total Public Assets TOTAL ASSETS LIABILITIES INTRAGOVERNMENTAL Accounts Payable - Due to the NCUA Operating Fund Debt - Borrowings from the U.S. Treasury Other - Interest Payable to the U.S. Treasury Total Intragovernmental Liabilities PUBLIC Accounts Payable	483,881 2,271 486,704 776,490	323,310 388
Fund Balance with Treasury Investments, Net U.S. Treasury Securities Accounts Receivable - Due from NCUSIF Total Intragovernmental Assets PUBLIC Accounts Receivable - Special Premium Assessment from Insured Credit Unions, Net Accounts Receivable - Guarantee Fee on Temporary Corporate Credit Union Liquidity Guarantee Program Accounts Receivable - Guarantee Fee on NCUA Guaranteed Notes Other - Receivable from Asset Management Estates, Net Total Public Assets TOTAL ASSETS LIABILITIES INTRAGOVERNMENTAL Accounts Payable - Due to the NCUA Operating Fund Debt - Borrowings from the U.S. Treasury Other - Interest Payable to the U.S. Treasury Total Intragovernmental Liabilities PUBLIC Accounts Payable	483,881 2,271 486,704 776,490	323,310 388
Investments, Net U.S. Treasury Securities Accounts Receivable - Due from NCUSIF Total Intragovernmental Assets PUBLIC Accounts Receivable - Special Premium Assessment from Insured Credit Unions, Net Accounts Receivable - Guarantee Fee on Temporary Corporate Credit Union Liquidity Guarantee Program Accounts Receivable - Guarantee Fee on NCUA Guaranteed Notes Other - Receivable from Asset Management Estates, Net Total Public Assets TOTAL ASSETS LIABILITIES INTRAGOVERNMENTAL Accounts Payable - Due to the NCUA Operating Fund Debt - Borrowings from the U.S. Treasury Other - Interest Payable to the U.S. Treasury Total Intragovernmental Liabilities PUBLIC Accounts Payable	483,881 2,271 486,704 776,490	323,310 388
Accounts Receivable - Due from NCUSIF Total Intragovernmental Assets PUBLIC Accounts Receivable - Special Premium Assessment from Insured Credit Unions, Net Accounts Receivable - Guarantee Fee on Temporary Corporate Credit Union Liquidity Guarantee Program Accounts Receivable - Guarantee Fee on NCUA Guaranteed Notes Other - Receivable from Asset Management Estates, Net Total Public Assets TOTAL ASSETS LIABILITIES INTRAGOVERNMENTAL Accounts Payable - Due to the NCUA Operating Fund Debt - Borrowings from the U.S. Treasury Other - Interest Payable to the U.S. Treasury Total Intragovernmental Liabilities PUBLIC Accounts Payable	486,704 776,490	
PUBLIC Accounts Receivable - Special Premium Assessment from Insured Credit Unions, Net Accounts Receivable - Guarantee Fee on Temporary Corporate Credit Union Liquidity Guarantee Program Accounts Receivable - Guarantee Fee on NCUA Guaranteed Notes Other - Receivable from Asset Management Estates, Net Total Public Assets TOTAL ASSETS LIABILITIES INTRAGOVERNMENTAL Accounts Payable - Due to the NCUA Operating Fund \$ Debt - Borrowings from the U.S. Treasury Other - Interest Payable to the U.S. Treasury Total Intragovernmental Liabilities PUBLIC Accounts Payable	486,704 776,490	324,697
Accounts Receivable - Special Premium Assessment from Insured Credit Unions, Net Accounts Receivable - Guarantee Fee on Temporary Corporate Credit Union Liquidity Guarantee Program Accounts Receivable - Guarantee Fee on NCUA Guaranteed Notes Other - Receivable from Asset Management Estates, Net Total Public Assets TOTAL ASSETS LIABILITIES INTRAGOVERNMENTAL Accounts Payable - Due to the NCUA Operating Fund \$ Debt - Borrowings from the U.S. Treasury Other - Interest Payable to the U.S. Treasury Total Intragovernmental Liabilities PUBLIC Accounts Payable		-
Insured Credit Unions, Net Accounts Receivable - Guarantee Fee on Temporary Corporate Credit Union Liquidity Guarantee Program Accounts Receivable - Guarantee Fee on NCUA Guaranteed Notes Other - Receivable from Asset Management Estates, Net Total Public Assets TOTAL ASSETS LIABILITIES INTRAGOVERNMENTAL Accounts Payable - Due to the NCUA Operating Fund Debt - Borrowings from the U.S. Treasury Other - Interest Payable to the U.S. Treasury Total Intragovernmental Liabilities PUBLIC Accounts Payable		-
Accounts Receivable - Guarantee Fee on Temporary Corporate Credit Union Liquidity Guarantee Program Accounts Receivable - Guarantee Fee on NCUA Guaranteed Notes Other - Receivable from Asset Management Estates, Net Total Public Assets STOTAL ASSETS LIABILITIES INTRAGOVERNMENTAL Accounts Payable - Due to the NCUA Operating Fund Debt - Borrowings from the U.S. Treasury Other - Interest Payable to the U.S. Treasury Total Intragovernmental Liabilities PUBLIC Accounts Payable		-
Temporary Corporate Credit Union Liquidity Guarantee Program Accounts Receivable - Guarantee Fee on NCUA Guaranteed Notes Other - Receivable from Asset Management Estates, Net Total Public Assets TOTAL ASSETS LIABILITIES INTRAGOVERNMENTAL Accounts Payable - Due to the NCUA Operating Fund Debt - Borrowings from the U.S. Treasury Other - Interest Payable to the U.S. Treasury Total Intragovernmental Liabilities PUBLIC Accounts Payable	432	
Accounts Receivable - Guarantee Fee on NCUA Guaranteed Notes Other - Receivable from Asset Management Estates, Net Total Public Assets S INTRAGOVERNMENTAL Accounts Payable - Due to the NCUA Operating Fund Debt - Borrowings from the U.S. Treasury Other - Interest Payable to the U.S. Treasury Total Intragovernmental Liabilities PUBLIC Accounts Payable	432	
NCUA Guaranteed Notes Other - Receivable from Asset Management Estates, Net Total Public Assets TOTAL ASSETS \$ LIABILITIES INTRAGOVERNMENTAL Accounts Payable - Due to the NCUA Operating Fund Debt - Borrowings from the U.S. Treasury Other - Interest Payable to the U.S. Treasury Total Intragovernmental Liabilities PUBLIC Accounts Payable		432
Other - Receivable from Asset Management Estates, Net Total Public Assets S INTRAGOVERNMENTAL Accounts Payable - Due to the NCUA Operating Fund Debt - Borrowings from the U.S. Treasury Other - Interest Payable to the U.S. Treasury Total Intragovernmental Liabilities PUBLIC Accounts Payable	4.40-	
Total Public Assets TOTAL ASSETS \$ LIABILITIES SINTRAGOVERNMENTAL Accounts Payable - Due to the NCUA Operating Fund Debt - Borrowings from the U.S. Treasury Other - Interest Payable to the U.S. Treasury Total Intragovernmental Liabilities PUBLIC Accounts Payable	4,122	4,329
TOTAL ASSETS LIABILITIES INTRAGOVERNMENTAL Accounts Payable - Due to the NCUA Operating Fund Debt - Borrowings from the U.S. Treasury Other - Interest Payable to the U.S. Treasury Total Intragovernmental Liabilities PUBLIC Accounts Payable	480,752	619,010
LIABILITIES INTRAGOVERNMENTAL Accounts Payable - Due to the NCUA Operating Fund Debt - Borrowings from the U.S. Treasury Other - Interest Payable to the U.S. Treasury Total Intragovernmental Liabilities PUBLIC Accounts Payable	1,261,796	623,771
INTRAGOVERNMENTAL Accounts Payable - Due to the NCUA Operating Fund Debt - Borrowings from the U.S. Treasury Other - Interest Payable to the U.S. Treasury Total Intragovernmental Liabilities PUBLIC Accounts Payable	1,748,500	\$ 948,468
Accounts Payable - Due to the NCUA Operating Fund \$ Debt - Borrowings from the U.S. Treasury Other - Interest Payable to the U.S. Treasury Total Intragovernmental Liabilities PUBLIC Accounts Payable		
Debt - Borrowings from the U.S. Treasury Other - Interest Payable to the U.S. Treasury Total Intragovernmental Liabilities PUBLIC Accounts Payable		
Other - Interest Payable to the U.S. Treasury Total Intragovermmental Liabilities PUBLIC Accounts Payable	14	\$ 119
Total Intragovernmental Liabilities PUBLIC Accounts Payable	3,200,000	3,200,000
PUBLIC Accounts Payable	1,624	84
Accounts Payable	3,201,638	3,200,203
Other Liebilities	760	1,278
	165	1,312
Other - Insurance and Guarantee Program Liabilities (Reserves)	2,902,342	2,912,342
Total Public Liabilities	2,903,267	2,914,932
TOTAL LIABILITIES	6,104,905	6,115,135
NET POSITION		
Cumulative Result of Operations	(4,356,405)	(5,166,667)
Total Net Position	(4,356,405)	(5,166,667)

	PORARY CORPORATE CREDIT UNION STABILIZA RELIMINARY & UNAUDITED STATEMENTS OF NE								
	For the Period Ended September 30, 2012			(Dollars in Thousands)					
I		Quarter Ended September 30, 2012		CY to Date					
				·	2012				
GROSS COSTS			,						
Insurance Loss Expense		\$	-	\$	(49,147)				
Interest Expense on Borrowing			1,540		4,349				
Administrative Expenses			1,624		5,043				
Total Operating Costs			3,164		(39,755)				
LESS EARNED REVENUES									
Special Premium Revenue			(792,455)		(792,455)				
Guarantee Fee Revenue - NCUA G	Suaranteed Notes		(19,577)		(61,375)				
Guarantee Fee Revenue - Tempora	ary Corporate Credit Union								
Liquidity Guarantee Program			(1,323)		(3,941)				
Interest Revenue - Investments			(71)		(173)				
Total Earned Revenues			(813,426)		(857,944)				
TOTAL COST/(INCOME) FROM OPE	RATIONS	\$	(810,262)	\$	(897,699)				
10/17/2012	(Preliminary & Unaudited)				18				



This presentation is available to the public at:

http://www.ncua.gov/DataApps/Pages/SI-Reports.aspx

10/17/2012 (Preliminary & Unaudited)

19