# NATIONAL CREDIT UNION SHARE INSURANCE FUND



PRELIMINARY & UNAUDITED FINANCIAL HIGHLIGHTS May 31, 2020

S-+5.10

EUGENE H. SCHIED ACTING CHIEF FINANCIAL OFFICER

## NATIONAL CREDIT UNION ADMINISTRATION SHARE INSURANCE FUND MANAGEMENT OVERVIEW May 31, 2020

#### **Balance Sheets**

Receivables from Asset Management Estates Net is \$154.0 million; \$0.9 million is for natural person credit unions, and \$153.1 million is for corporate credit unions.

Insurance and Guarantee Program Liabilities related to Reserves are \$177.7 million; \$6.2 million is for specific reserves for natural person credit unions, and \$171.5 million is for general reserves. There are no Corporate System Resolution Program related Insurance and Guarantee Program Liabilities as of May 31, 2020.

#### **Statements of Net Cost**

For the month ended May 31, 2020, the fund had net income of \$10.8 million. The fund recognized gross revenues of \$24.4 million and total operating expenses of \$13.6 million. The fund did not recognize any insurance loss expense during the month of May 2020.

## NATIONAL CREDIT UNION ADMINISTRATION SHARE INSURANCE FUND

**BALANCE SHEETS** 

(Dollars in thousands)

	 Iay 2020	N	<b>May 2019</b>
ASSETS			
INTRAGOVERNMENTAL			
Fund Balance with Treasury	\$ 8,861	\$	5,150
Investments, Net - U.S. Treasury Securities	17,433,380		15,265,202
Accrued Interest Receivable - Investments	57,118		42,424
Accounts Receivable - Due from the NCUA Operating Fund	3,169		-
Note Receivable - Note due from the NCUA Operating Fund	 4,470		5,811
Total Intragovernmental Assets	 17,506,998		15,318,587
PUBLIC			
Accounts Receivable - Due from Insured Credit Unions, Net	16,471		29
Accounts Receivable - Guarantee Fee on NGNs, Net	584		936
General Property, Plant, and Equipment, Net	88		147
Advances and Prepayments	949		993
Receivables from Asset Management Estates (AMEs), Net*	153,956		708,060
Total Public Assets	172,048		710,165
TOTAL ASSETS	\$ 17,679,046	\$	16,028,752
LIABILITIES	 		
INTRAGOVERNMENTAL			
Accounts Payable - Due to the NCUA Operating Fund	\$ 145	\$	2,546
Total Intragovernmental Liabilities	145		2,546
PUBLIC			
Accounts Payable	4,365		189
Insurance and Guarantee Program Liabilities*	177,741		154,847
Other Liabilities	 559		370
Total Public Liabilities	 182,665		155,406
TOTAL LIABILITIES	 182,810		157,952
Commitments and Contingencies			
NET POSITION			
Contributed Capital	12,258,753		11,412,031
Cumulative Result of Operations	 5,237,483		4,458,769
Total Net Position	 17,496,236		15,870,800
TOTAL LIABILITIES AND NET POSITION	\$ 17,679,046	\$	16,028,752

<sup>\*</sup> Receivable from AMEs, Net and Insurance and Guarantee Program Liabilities lines are generally updated quarterly.

## NATIONAL CREDIT UNION ADMINISTRATION SHARE INSURANCE FUND STATEMENTS OF NET COST

(Dollars in thousands)	)
------------------------	---

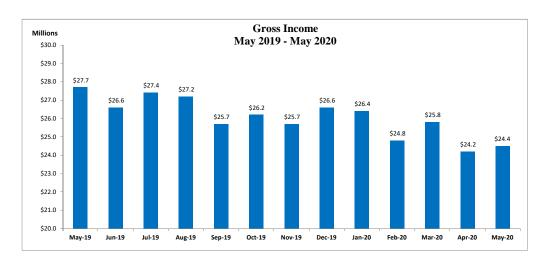
	Ma	ay 2020	M	ay 2020 YTD	May 2019 YTD	
GROSS COSTS						
Operating Expenses*	\$	13,644	\$	77,177	\$	77,504
Provision for Insurance Losses						
Reserve Expense (Reduction)		-		60,876		38,667
AME Receivable Bad Debt Expense				(33,455)		(20,347)
Total Provision for Insurance Losses		-		27,421		18,320
Other Losses		40		63		
Total Gross Costs		13,684		104,661		95,824
LESS EXCHANGE REVENUES Interest Revenue on Note Receivable from the NCUA		(6)		(0.5)		(50)
Operating Fund		(6)		(35)		(50)
Guarantee Fee Revenue - NGNs		(732)		(3,878)		(6,023)
Other Revenue		(50)		(377)		(294)
Total Exchange Revenues		(788)		(4,290)		(6,367)
TOTAL NET COST/(INCOME) OF OPERATIONS	\$	12,896	\$	100,371	\$	89,457
LESS NON-EXCHANGE REVENUES Interest Revenue - Investments		(23,699)		(121,465)		(128,501)
Total Non-Exchange Revenues		(23,699)		(121,465)		(128,501)
TOTAL NET COST/(INCOME) INCLUDING NON-EXCHANGE REVENUES	\$	(10,803)	\$	(21,094)	\$	(39,044)

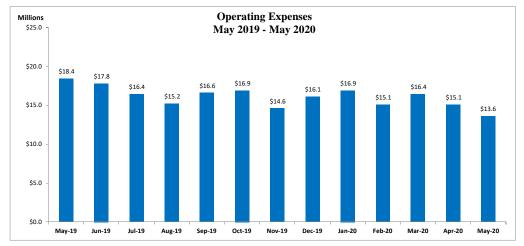
<sup>\*</sup>Share Insurance Fund operating expenses are an allocation of total NCUA operating expenses, as determined by the overhead transfer rate set by the Board of 61.3% and 60.5% for 2020 and 2019, respectively.

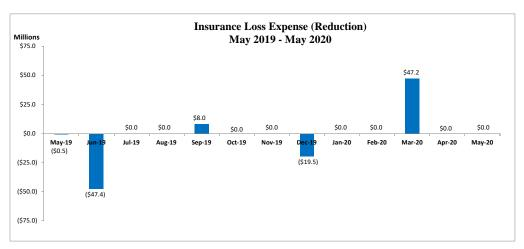
### NATIONAL CREDIT UNION ADMINISTRATION SHARE INSURANCE FUND STATEMENTS OF CHANGES IN NET POSITION (Dollars in thousands)

	N	May 2020	May 2019		
CUMULATIVE RESULTS OF OPERATIONS					
Beginning Balances	\$	4,632,574	\$	4,394,392	
BUDGETARY FINANCING SOURCES					
Non-Exchange Revenue					
Interest Revenue - Investments		121,465		128,501	
Distribution to Credit Unions	-			(160,099)	
<b>Total Budgetary Financing Sources</b>		121,465		(31,598)	
OTHER FINANCING SOURCES					
Non-Exchange Revenue					
Net Unrealized Gain/(Loss) - Investments		583,815		185,432	
<b>Total Other Financing Sources</b>		583,815		185,432	
<b>Total Financing Sources</b>		705,280		153,834	
Net Income /(Cost) of Operations		(100,371)		(89,457)	
Net Change		604,909		64,377	
CUMULATIVE RESULTS OF OPERATIONS		5,237,483		4,458,769	
CONTRIBUTED CAPITAL					
Beginning Balances		11,967,387		11,327,234	
Change in Contributed Capital		291,366		84,797	
CONTRIBUTED CAPITAL		12,258,753		11,412,031	
NET POSITION	\$	17,496,236	\$	15,870,800	
NET POSITION BREAKDOWN					
Credit Union Contributed Capital		12,258,753		11,412,031	
Retained Earnings		4,609,319		4,457,603	
Total Net Position Without Unrealized Gain/ (Loss)		16,868,072		15,869,634	
Unrealized Gain/ (Loss) - Investments		628,164		1,166	
NET POSITION	\$	17,496,236	\$	15,870,800	

## NATIONAL CREDIT UNION ADMINISTRATION SHARE INSURANCE FUND STATISTICAL INFORMATION May 31, 2020







## INVESTMENT PORTFOLIO SUMMARY May 31, 2020

		Book Value	LUE (In Dollars)  Market Value		Unrealized Gain or (Loss)	%	Market to Book Value	Weighted Avera Yield
aily Treasury Account	\$	1,051,146,000	\$	\$		-	100.00%	0.14%
.S. Treasury Notes		15,754,070,234	16,382,234,375		628,164,14		103.99%	1.73%
otal	\$	16,805,216,234	\$ 17,433,380,375	\$	628,164,14	11	103.74%	1.63%
. INVESTMENT PORTE	OLIO SUMM		N		CV.T. D.A.			
nvestment Yield		Last Month	Current Month		CY To Date	5%		
vestment Income	\$	23,524,266	23,699,174	\$	121,464,92			
eighted Avg. Maturity in I		1,122	1,118	Ψ	121,101,72			
I. MONTHLY ACTIVIT	V							
Purchased	1	Туре	 Amount		Maturi	ity	Yield	
5/15/2020		T-Note	\$ 50,000,000		5/15/20		0.43%	
5/15/2020		T-Note	\$ 50,000,000		8/15/20	22	0.17%	
5/15/2020		T-Note	\$ 50,000,000		5/15/20		0.26%	
5/15/2020		T-Note	\$ 500,000,000		5/15/20		0.48%	
5/15/2020		T-Note	\$ 50,000,000		5/15/20		0.34%	
TOTAL  7. MATURITY SCHEDU TOTAL	LE (par value \$	in millions) 16,551	\$ 700,000,000					
7. MATURITY SCHEDU TOTAL			\$ 700,000,000					
. MATURITY SCHEDU	\$		<b>700,000,000</b> 900  2,000		2,000	2,000	2,000	2,000